Video Codec Testing and Quality Measurement

draft-daede-netvc-testing-01

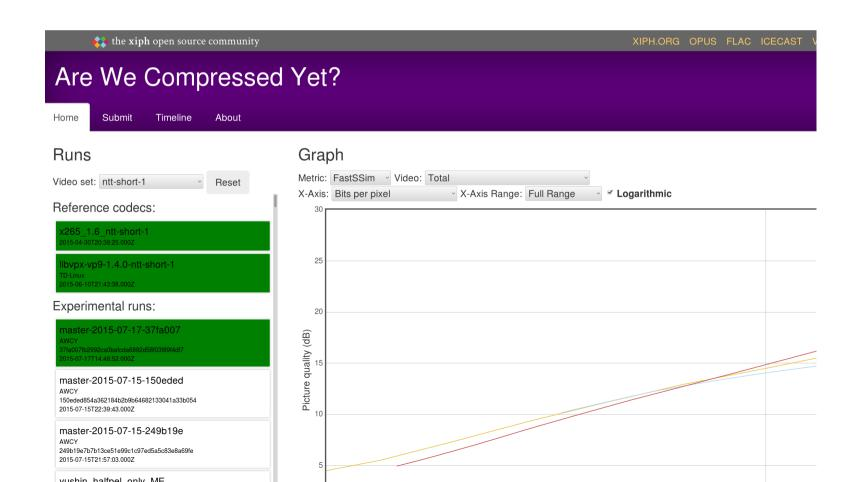
Thomas Daede

Overview

- Operating conditions of codec
- Method of quality measurement
- Testing material

AreWeCompressedYet?

 Testing described in this presentation is implemented at arewecompressedyet.com



Operating Parameter Choices

- Rate control method
- Maximum delay
- Frame type patterns
- Lookahead / 2 pass

JCT-L1100

- Specifies test sequences and operating conditions
 - Constant quantizer, no rate control
- Setup is HEVC specific
- Large source of contention for libvpx comparisons

Configuration: High-latency

- Test sequences are short (2-4 seconds, depending on frame rate), typical for DASH streaming or stored content
- All coding tools are allowed
- Long lookahead or two-pass is allowed
- Goal is to get maximum quality per filesize for test sequence
- Currently only supported mode in AWCY

Configuration: Low-latency mode

- Much longer sequences (15 seconds)
- No frame delay allowed
 - No lookahead
 - No out-of-order frames
- CBR mode with buffer model

Quality Measurement falls into two categories:

- Objective (metrics)
- Subjective (human testing)

Objective Metrics

PSNR

- Mean squared error on a log scale
- Very easy to understand
- Correlates poorly with visual quality





-0.5dB PSNR

Objective Metrics

- SSIM
 - Common perceptual metric
- PSNR-HVS
 - PSNR in the frequency domain, taking the contrast sensitivity function (CSF) into account
- Fast MS-SSIM (FASTSSIM)
 - SSIM calculated at multiple scales to account for the CSF

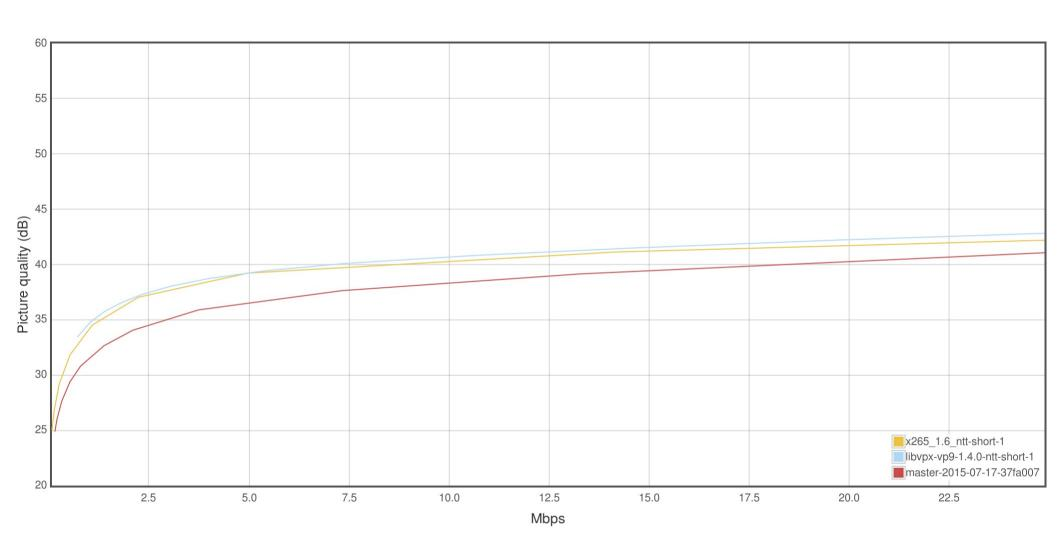
Objective Metrics

 SSIM and FASTSSIM give linear results from 0-1, so the C implementations in the Daala codebase convert to a logarithmic decibel scale to match PSNR and PSNR-HVS

Objective Metric Pitfalls

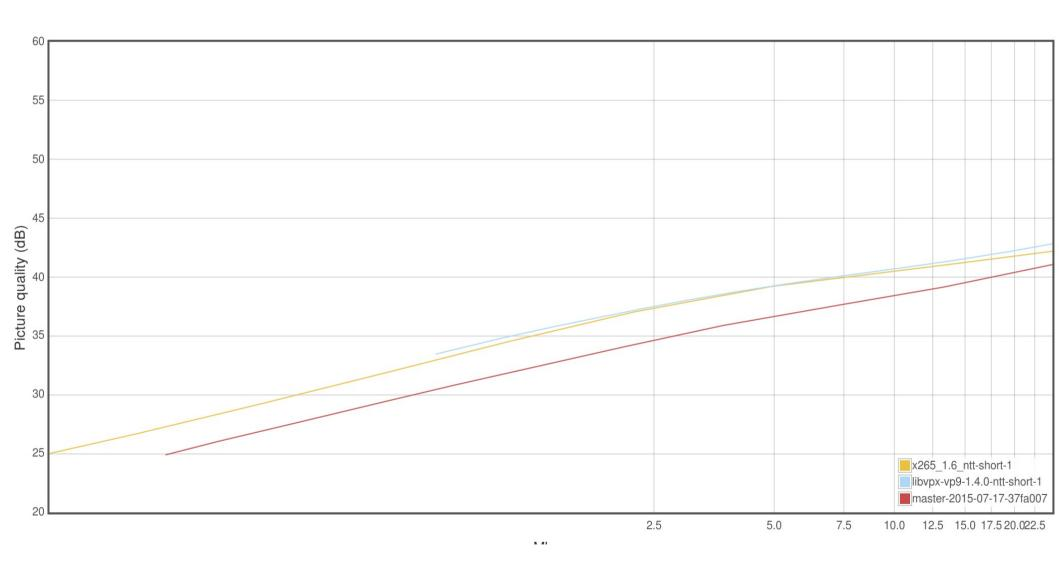
- Only take into account luma
- Still image metrics
 - Input and output frames must have a 1:1 correspondence
- Implementations may give slightly different results
 - Use reference implementations in the Daala repository

Metric Graphing



Linear

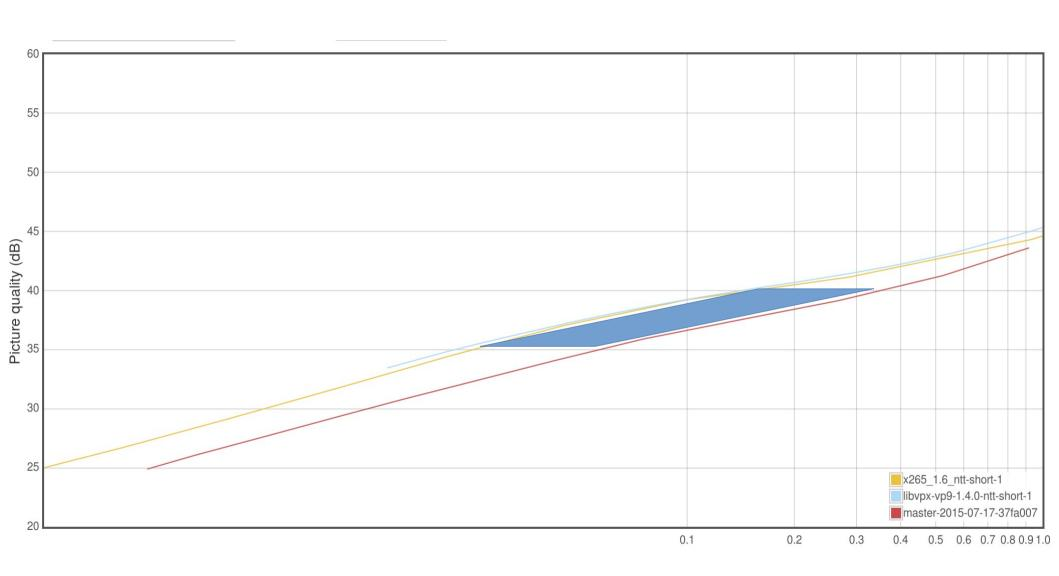
Metric Graphing



BD-rate

- Computes the area difference between two curves in the log-log domain
- Gives a single number for a given range (e.g. codec A gives 50% the filesize for the same metric score as codec B)

BD-rate



Test clips

- Test clips organized into test sets
- Stored losslessly
- Preprocessing already applied (deinterlacing, frame dropping, etc)
- All clips in the set should have the same resolution and length
- Redistributable for replication of results

Test clips

- Video-hd-2
 - 1080p 4:2:0 clips from Derf's Test Video Collection (
 https://media.xiph.org/video/derf/)
- 4k Tears of Steel
- Screenshots
- Need more!

See More

- https://wiki.xiph.org/Daala
- Daala metric tools
 - https://git.xiph.org/?p=daala.git
- AreWeCompressedYet sources:
 - https://github.com/tdaede/rd_tool/
 - https://github.com/tdaede/awcy

Questions